

www.opinium.co.uk research@opinium.co.uk @opiniumresearch



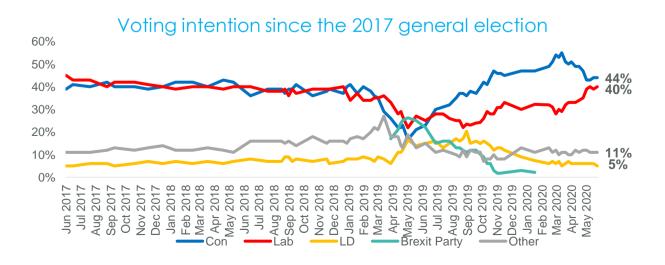
From the Opinium/Observer polling series

18th June 2020



One-minute takeaway

- Conservative lead widens sits at 4 points down by 1 percentage point from last week.
- Approval of the government's handling of the crisis sees an uptick for the first time since April, moving from 30% to 35%. That said, NET approval remains negative at -11.
- By comparison NET approval ratings for the Labour Party's response to the crisis are positive at +4.
- Half (53%) of the British public say they view they actions of Marcus Rashford positively
 as he forced a government u-turn on providing free-school meals during the summer.
 Two-in-five (42%) say the u-turn has increased their respect for the government.
- In comparison 61% view the actions of Dominic Cummings during this crisis negatively.
- Three-in-five (59%) say the current levels of Covid-19 testing are insufficient with 54% disapproving of the government's handling of testing.
- As foreign aid became an issue of discussion this week, 53% of the public say it should be focussed on reducing poverty around the globe. This is followed by 25% who say it should primarily be used to protect the national interest and security abroad.
- Half (49%) support the Black Lives Matter movement in the UK, with 24% saying they neither support nor oppose, and 22% saying they oppose it.
- On "taking the knee" in support of the Black Lives Matter movement, 37% say the action makes them view the BLM movement more positively.



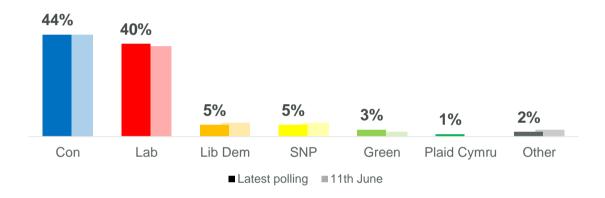
58 Great Sutton St London, EC1V 0DG T +44 (0)20 7556 3190 research@opinium.co.uk



Headline voting intention

The Tory lead returns to four points as both parties vote shares stabilise

Last week the Conservative's enjoyed a slight increase in their lead over Labour (from 4 points to 5) but it returns to four points this as Labour's see an uptick of 1 point (from 39% to 40%). The Tory share holds at 44% from last week.



The broader picture suggests that, for now at least, the vote share for the two main parties has stabilised after a period that saw a relatively big Labour surge

Perceptions of the crisis response

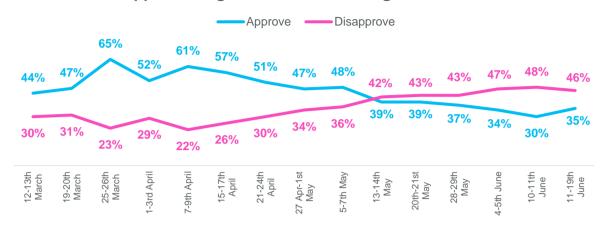
Net approval of the government's handling shows cautious signs of improvement for the first time since April

Discontent at the government's handling of the crisis has been rising for weeks, reaching a high last week with 48% of UK adults expressing disapproval. However, for the first time since April the disapproval has dropped by more than point from 48% to 46%

Combined with the fact that approval has risen from 30% to 35%, NET approval is now at -11 from - 18 last week. Although far from positive it could indicate the possibility of a change in the public mood in coming weeks.

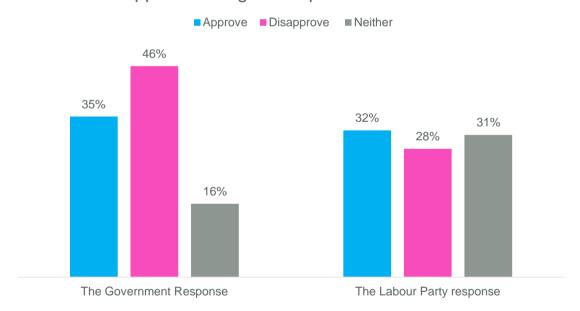


Approval of government's handling of the crisis



On the other hand, the Labour Party's response to the crisis receives a positive NET approval rating of +4. That said, this may have much to do with the fact that almost a third (31%) of the British public are neutral on the Labour Party's response, neither approving nor disapproving.

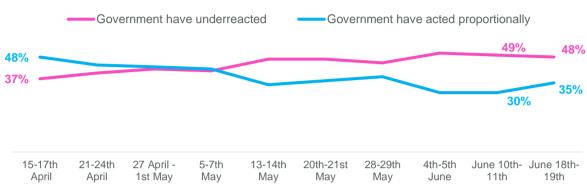
Approval ratings of response to the crisis



In terms of how people perceive the scale of the government's reaction, the public remain strongly convinced that the government has underreacted (48% compared to 49% last week).



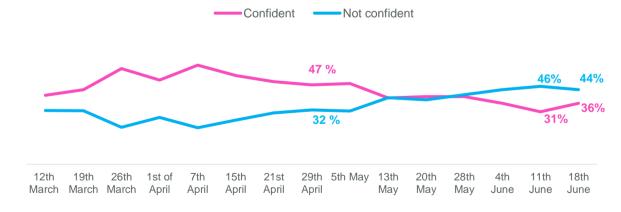




Confidence in the government's ability to handle the crisis is lower than at the height of the crisis

Confidence in the government's ability to handle the crisis is lower now than it was at the height of the crisis. On the 29th April, when the country was seeing a very high daily death count, 47% of the public were confident in the government's ability and NET confidence was at +15. Despite a slight uptick from last week, confidence levels are now at a NET of -8.

Confidence in government's ability to handle the crisis



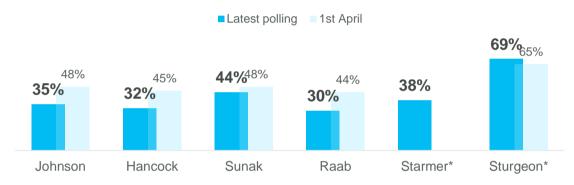
58 Great Sutton St London, EC1V 0DG T +44 (0)20 7556 3190 research@opinium.co.uk



Trust in key politicians has fallen when compared to early April

When it come to the degree to which the public trust the information on coronavirus provided by the following politicians, levels have dropped across the board with the notable exception of Nicola Sturgeon.

Trust in information received from the following politicians



^{*}For Starmer no previous data. For Sturgeon previous figure is from the 29th of April.

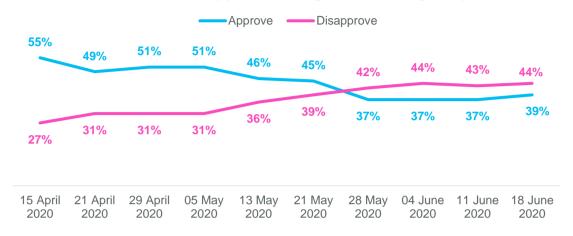
Johnson's ratings remain negative

Disapproval of the job he is doing remains high

Disapproval of the way Boris Johnson is acting as prime minister appears to have levelled, with no significant increases in either approval or disapproval over the last three weeks. Whilst the level approving of him takes a slight uptick to 39%, disapproval has increased one point, making his net approval -5 this week.



Boris Johnson's approval rating since leaving hospital



By comparison Keir Starmer's approval ratings remain high on +22%, although this has dropped 2 points since the previous week.

Keir Starmer's approval rating since becoming Labour leader



58 Great Sutton St London, EC1V 0DG T +44 (0)20 7556 3190 research@opinium.co.uk



The public approve as Rashford secures a win at Westminster

When asked to say how positively or negatively they view the actions of various prominent vocal figures during the crisis, 53% of the public say they perceive Marcus Rashford's actions positively. This comes off the back of his role in forcing a government U-turn on the issue of extending free-school meals for children in need over the summer holidays.

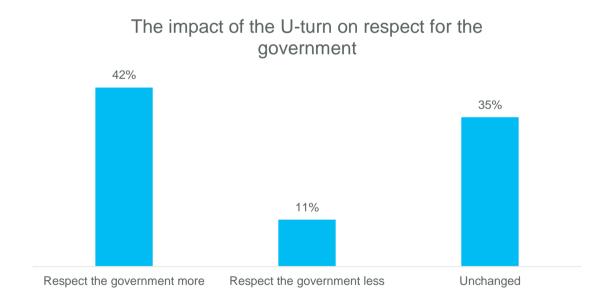
In comparison, over a third (34%) view Piers Morgan negatively, and almost two-thirds (61%) feel the same way about Dominic Cummings.

Schools meals U-turn gets a positive response

The public largely support the outcome of the government U-turn on free school meals; 61% of those in England say they support the setting up of a "Covid summer food fund" in England.

On a related note, half (54%) of English adults say they would support a permanent scheme of food fund during school holidays, so that low income families would be entitled to free meals paid for by government vouchers.

As for the effect of the U-turn on perceptions of the government, 42% say it makes them respect the government more. Further to this, half (49%) say U-turns show the government is listening compared to 21% who say it shows weakness.



58 Great Sutton St London, EC1V 0DG T +44 (0)20 7556 3190 research@opinium.co.uk

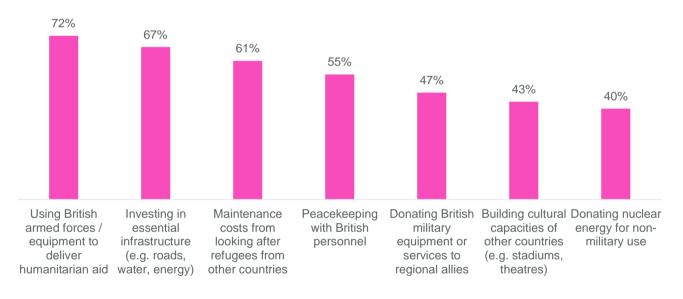


International aid

Seven-in-ten say using British armed forces to deliver humanitarian aid should be counted as international aid

The merger of DFID and the Foreign Office resurfaced the debate this week about the nature of the UK's international aid. When asked what should be counted as international aid, seven-in-ten (72%) say it should include the use of British armed forces to deliver humanitarian aid. This is followed by 67% who say it should include investing in essential infrastructure.

Percentage who believe the following should be counted as international aid



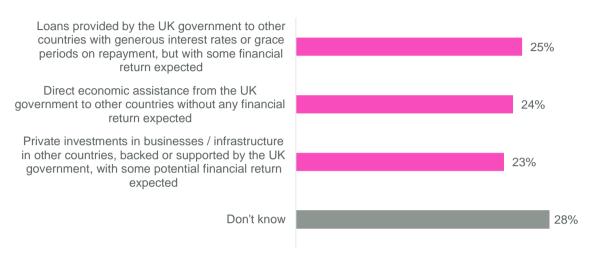
Some interesting differences emerge depending on previous voting patterns. For example, Remainers are more likely to say the delivery of humanitarian aid should be counted as international aid (76% vs. 70%).

The public are divided on the best way to provide aid

On which area should play the biggest role in the UK's international aid the public are divided. A quarter (25%) say it should consist mostly of loans provided by the UK government to other countries with generous interest rates or grace periods on repayment, but with some financial return expected. This is followed by 24% who say it should be mostly direct economic assistance from the UK government to other countries without any financial return expected. Meanwhile, 23% think it should be mostly in the form of private investments in businesses/infrastructures, with some potential financial return expected.



Which of the following do you think should play the biggest role in how the UK provides international aid to other countries in future?



Over half (53%), say UK aid should be focused on reducing global poverty. This breaks down as 38% who say it should aim at reducing poverty in the worst cases around the world and 15% who say that reducing poverty should align with the UKs national interest around the world. Meanwhile, one in four (25%) think UK aid should be focused on UK national interests and security abroad.

Two in four (40%) think the UK is effective in delivering its international aid and development goals, while 27% are not effective.



Black Lives Matter

Half say they support the Black Lives Matter movement

Half of the UK public (49%) say they support the Black Lives Matter movement. This is followed by 22% who say the oppose it and 24% who say they neither support nor oppose.







On the subject of taking the knee as a symbol of support for the movement, 37% say the action makes them view the movement more positively compared to 20% who say it makes them view it more negatively.

About Opinium

OPINIUM is an award winning strategic insight agency built on the belief that in a world of uncertainty and complexity, success depends on the ability to stay on pulse of what people **think**, **feel** and **do**. Creative and inquisitive, we are passionate about empowering our clients to make the decisions that matter. We work with organisations to define and overcome strategic challenges – helping them to get to grips with the world in which their brands operate. We use the right approach and methodology to deliver robust insights, strategic counsel and targeted recommendations that generate change and positive outcomes.

www.opinium.com research@opinium.com 0207 566 3190

Opinium Research is a member of the British Polling Council and abides by its rules. Under these rules we are required, when requested, to make information available from survey results that have entered the public domain. These include, but are not limited to, the name of commissioning client, fieldwork dates, methodology, size and composition of sample, and data tables showing the text of the questions asked, the order in which they were asked and the answers given to them.